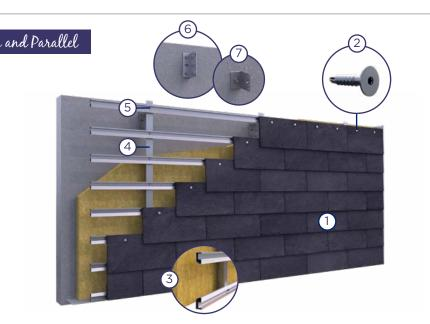


SYSTEM COMPONENTS

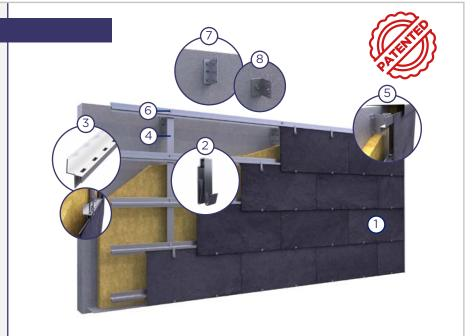
CUPACLAD® 101 Logic, Random and Parallel


- CUPA PIZARRAS
 Natural slate
- 2 Self-drilling CUPACLAD® 101 screw
- 3 CUPACLAD® 101 horizontal batten
- 4 Vertical "L" batten
- Self-drilling screw (substructure)
- 6 Metal bracket (fixed point)
- Metal bracket (sliding point)



CUPACLAD® 201 Vanguard

- ① CUPA PIZARRAS
 Natural slate
- (2) CUPACLAD® 201-V Clip
- 3 CUPACLAD® 201-V horizontal batten
- 4 Vertical "L" batten
- 5 CUPACLAD® 201-V top profile
- 6 Self-drilling screw (substructure)
- Metal bracket (fixed point)
- Metal bracket (sliding point)

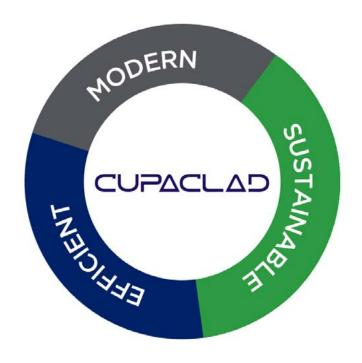




CUPACLAD

CUPACLAD®, natural slate cladding systems

CUPACLAD® combines the latest fixing solutions together with our highly durable natural slate with the efficiency of ventilated cladding systems, to create a innovative and sustainable alternative for any kind of cladding requirement.





Environmentally friendly and sustainable.



Improves energy efficiency.



Provides the ability for continuous exterior insulation.



Highly durable.



Maintenance free.



Quick and easy to install.



Modern, Contemporary design.



Lightweight and versatile.

Developed alongside Danish architects and contractors, CUPACLAD® systems offer a revolution in cladding applications for natural slate.





101 Logic SIMPLE AND BALANCED



Slate size	16"x8" (400x200mm)
Nominal thickness	1/4"-3/8" (7.65mm)
Slates per ft ²	1.56
Weight per ft ² (slate)	≤ 6.14 lb/ft²

CUPACLAD® 101 LOGIC features a balanced design that highlights the unique texture and looks of the natural slate.

CUPACLAD® 101 LOGIC system utilizes 16"x 8" slate with 2" overlaps that hide screws from view.







101 Random DYNAMIC AND CREATIVE



Slate size	20"x10" (500x250mm) 20"x8" (500x200mm) 20"x6" (500x150mm)
Nominal thickness	1/4"x3/8" (7.65mm)
Slates per ft ²	1.25
Weight per ft ² (slate)	≤ 6.14 lb/ft²

CUPACLAD® 101 RANDOM combines differing slate sizes, creating a dynamic and unique design.

CUPACLAD® 101 RANDOM features 20"x 10", 20"x 8" and 20"x 6" slate fitted horizontally. Our stainless steel screws are hidden by 2" slate overlaps, allowing our natural slate to shine as the main feature of the building.







101 Parallel UNIFORM AND REGULAR



Slate size	16"x10" (400x250mm)
Nominal thickness	1/4"-3/8" (7.5mm)
Slates per ft ²	1.33
Weight per ft ² (slate)	≤ 6.14 lb/ft²

CUPACLAD® 101 PARALLEL features a regular design with even joints. This results in a uniform and consistent layout that highlights the character of natural slate.

CUPACLAD® 101 PARALLEL features 16"x 10" horizontally aligned slate installed with screws hidden from view.







201 Vanguard MODERN AND EFFICIENT



Slate size	24"x12" (600x300mm)
Nominal thickness	1/4"x3/8" (7.5mm)
Slates per ft ²	0.60
Weight per ft ² (slate)	≤ 4.10 lb/ft²

CUPACLAD® 201 VANGUARD main feature is the combination of our largest size of slate and stainless steel clips resulting in a clean, contemporary appeal.

CUPACLAD® 201 VANGUARD features 24"x 12" slate fitted horizontally with visible clips.





